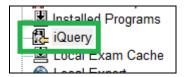
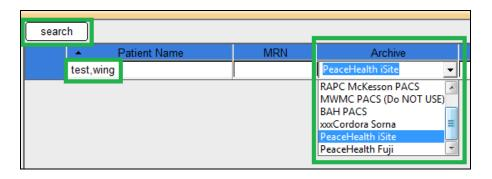
<u>iQuery – DICOM Query/Retrieve Studies From Other PACS</u>

iQuery is the iSite feature that performs DICOM Query/Retrieve against other PACS systems. Some of the facilities in RAPC's service areas have agreed to allow our PACS users to query and retrieve studies from their PACS as a more efficient way to get needed studies. iQuery is not available to all PACS users.

Query

- Select 'iQuery' from the Folder List
- Select the 'Archive' from the drop down list
- It is not recommended searching 'All' as the search may take a long time.
- Enter the patient's name <u>without a space after the</u> comma and click 'Search'

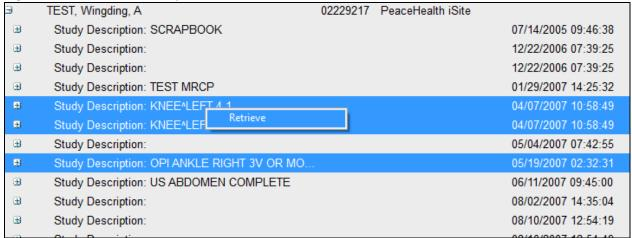




Patients matching your query will be returned in the list.

Retrieve

Expand the patients list of studies and select the desired study/studies, hold Ctrl button for multi-select Right click on a selected entry and click 'Retrieve'



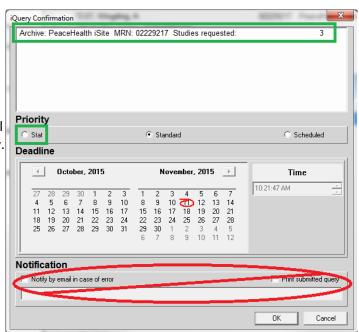
ISP-iQuery Page 1

The 'iQuery Confirmation' window will appear.

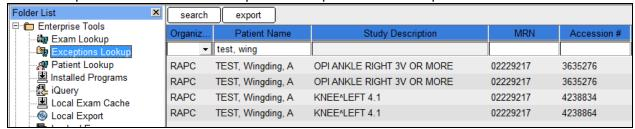
A summary of the selected patient and studies will be in the top of the window

You may select 'STAT' to hasten the retrieval if the sending PACS is able to modify priority.

The "Notification" features are not functional



The retrieved studies will be exceptions since the MRN and Accession of the study are not known to the PACS. Exceptions can be viewed in Exceptions Lookup or Patient Lookup.



If the studies are needed as priors for comparison, 'Create Exam in Exception Handler' can be utilized, please see "ISP-CreateExamExceptionHandler" documentation. Please ask RAPC IT for this document. Not all users have the ability to create exams in Exception Handler.

ISP-iQuery Page 2